# **ECLIPSE**





### **DESCRIPTION**

- ▶ The ECLIPSE™ interior Lightbar is one of the most low profile and powerful on the market. Important to mention the vehicle model and year before ordering as mounting brackets and sun visors are fitted specifically fit with. This interior Lightbar provides wider field of view due it's height of just 1 inch. This product is Ideal when the utmost discretion is needed.
- Its design meets SAE J595 Class I standards.

### **FEATURES**

- Input voltage: 12Vdc
- ▶ 42 flash patterns
- Programmable Take-down position.
- ▶ 3 options available:
- Single color module (6 LED)
- Dual color module (12 LED)
- Triple module (18 LED)
- Vehicle specific models:
- Chevrolet Tahoe 2021+
- Dodge Ram 2014+
- Dodge Charger 2011+
- Ford Police Interceptor Utility 2020+
- Ford Police Interceptor Sedan 2013+
- Ford F150 Pickup 2013+
- Universal model available. However, it is not guaranteed to fit all vehicles.
- Colors available:

















# **ELECTRICAL SPECIFICATIONS**

 Operating Voltage:
 12Vdc

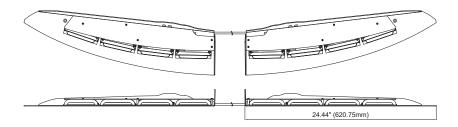
 Maximum Current:
 10.72A at 12Vdc

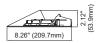
 Maximum Power:
 128.64 Watts

 Fuse Recommended:
 15A

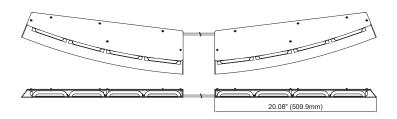
## **DIMENSIONS**

#### Ford F150 2013 +





#### Universal





# **PRODUCT NUMBERS**

Number	Description
37000Z-UNI	PROSIGNAL - ECLIPSE INDOOR STROBOSCOPIC LED BAR - UNIVERSAL
37000Z-EXPL	PROSIGNAL - ECLIPSE INDOOR STROBOSCOPIC LED BAR - EXPLORER 2020+
37000Z-F150	PROSIGNAL - ECLIPSE INDOOR STROBOSCOPIC LED BAR - F150 2013+
37000Z-TAH0E	PROSIGNAL - ECLIPSE INDOOR STROBOSCOPIC LED BAR - TAHOE 2021+
37000Z-RAM	PROSIGNAL - ECLIPSE INDOOR STROBOSCOPIC LED BAR - RAM 2014+