WORK LIGHTS

ProSigna1™

64052Z





DESCRIPTION

- ► The 64052ZTM Work lights are the best compromise between quality and price. Assembled in a die-cast aluminum housing these work lights are completely weatherproof and resistant to vibration. Its combo beam pattern offers a 140° angle light output.
- Ideal for applications such as: Agriculture, Excavation, ATV/Off-road vehicles, towing and Forklift.

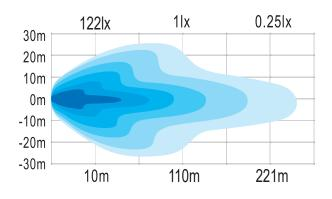
FEATURES

- Multi-voltage input: 12 to 24Vdc
- > 2850 lumens
- ▶ 15 LED of 1,5 Watts each (Osram LED)
- LEDs rated to 30 000 hours of operation
- Color Temperature: 6000K
- Water & vibration resistant
- Certificates: CE, RoHS, IP67, IP69K, ECE, R10
- Combo wide/narrow beam projections

ELECTRICAL SPECIFICATIONS

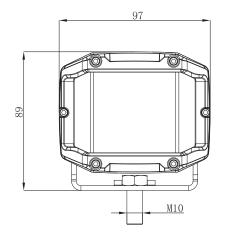
Operating Voltage:	12 to 24Vdc
Current Draw:	1.69A at 12Vdc / 0.84A at 24Vdc
Maximum Power:	22.5 Watts
Fuse Recommended:	3A

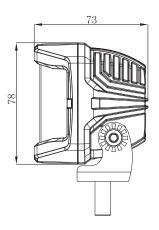
LIGHT PATTERN





DIMENSIONS





PRODUCT NUMBERS

Number	Description
64052Z	PROSIGNAL - WORK LIGHT 12-24Vdc - 2850 Im WIDE ANGLE 140° - COMBO