

# **LED WORK LIGHT**



W-02801 | W-12801 | Spot Beam

#### **Description**

You won't find better on the market as an entry-level model. This model has been tested without compromise regarding bad weather and heavy vibration. In addition, its power and flawless light beam place it at the top of its category. This new rimless design prevents snow or dust from piling up and makes cleaning easier.







2 Years Warranty

#### **Features**

2800 lumens

18 LED of 1.5 Watts each

LEDs rated to 30 000 hours of operation

Color temperature: 6000K Water & vibration resistant

Operating temperature: -40°C to +65°C

Certificates: CE, RoHS, R10, IP68, IP69K, 60G (Shock)

Available in Flood and Spot beam

Integrated 2 Pin Deutsch Connector (Female)

Additional 180mm cable with Deutsch 2 pin connector (Male)

Utilisations

Agriculture
Carrier
ATV / Off-Road
Excavation



### **Electrical specifications**

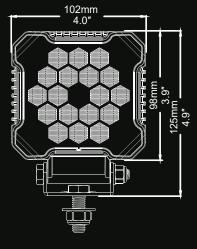
Input voltage: 10 to 32Vcc

Power consumption: 2.38A at 12Vcc / 1.19A at 24Vcc

Power requirement (max.): 28 Watts

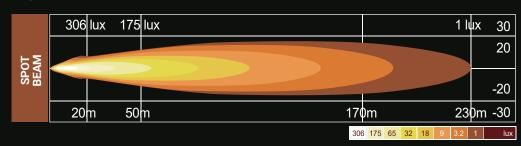
Recommended fuse: 5A

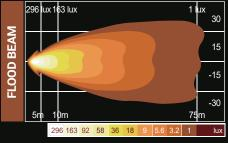
#### **Dimensions**





## **Light Patterns**





## **Products**

Part# Description

W-02801 WORK LIGHT - SQUARE 2800 Lm - FLOOD BEAM W-12801 WORK LIGHT - SQUARE 2800 Lm - SPOT BEAM